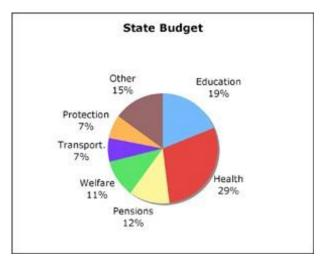
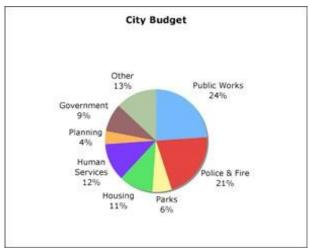
Basic Math Vocabulary

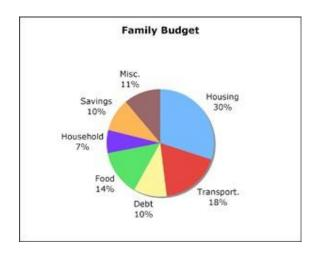
Quiz 6





- 1. What fraction of the budget did the state spend on pensions?
 - a. About 1/10
 - b. About 1/8
 - c. About 1/5
- 2. What fraction of the budget did the state spend on education?
 - a. Almost 1/3
 - b. Almost 1/4
 - c. Almost 1/5
- 3. How did spending on pensions compare with spending on welfare?
 - We spent about the same amount on welfare as on pensions
 - We spent about twice as much on welfare as on pensions
 - We spent about half as much on welfare as on pensions.

- 4. What fraction of the city budget was public works?
 - a. About 1/4
 - b. About 1/3
 - c. About 1/2
- 5. How much of the city budget goes to public works, police & fire, and parks combined?
 - a. About 1/4
 - b. About 1/3
 - c. About 1/2
- 6. How does spending on public works compare to spending on human services?
 - a. It's about the same as on human services.
 - b. It's twice as much as on human services.
 - c. It's half as much as on human services.



- 7. What fraction of the family budget is housing and transportation?
 - a. about half
 - b. about a quarter
 - c. about a third
- 8. How does spending on food compare to spending on housing?
 - a. It's about as much as on housing.
 - b. It's about twice as much as on housing.
 - c. It's about half as much as on housing.
- 9. How does spending on housing compare to savings?
 - a. It's double savings.
 - b. It's triple savings.
 - c. It's half of savings
- 10. How does spending on food compare to spending on household items?
 - a. It's triple spending on household items.
 - b. It's double spending on household items.
 - c. It's half spending on household items.

Answers